Do you have a Protected Accumulation Gap?

Solving for portfolio protection gaps that can have an impact on retirement security.

Percent gain required over three

years while taking income from

the original investment

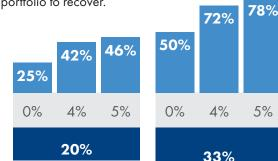
Withdrawal Rate

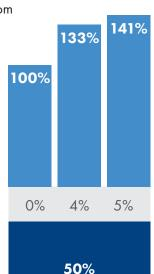
% of Loss

IDENTIFYING POTENTIAL GAPS

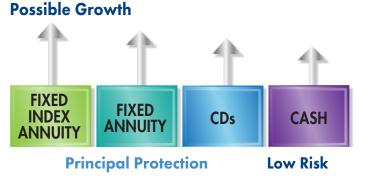
When a bear market strikes, you might realize that you don't have sufficient funds protected from market losses or the time to recoup. This is called a **Protected Accumulation Gap.**

The future value of invested assets, such as stocks, mutual funds, and even bonds are not guaranteed. If a withdrawal is taken while the market is down, it will take an increase in value much greater than the decrease for the portfolio to recover.





Example shown for illustrative purposes only and does not reflect any specific investment.



A fixed index annuity can deliver protected accumulation through a combination of principal protection and index linked interest crediting strategies that may offer more growth potential than other principal protected products.

The one who works for you!"



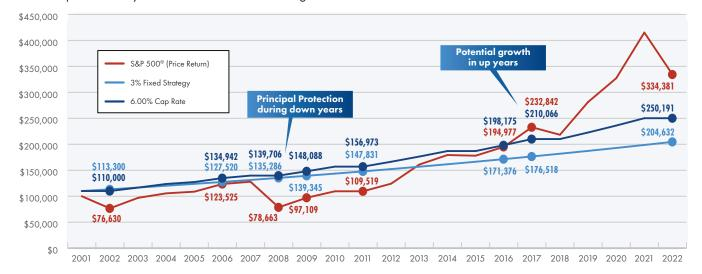


Solving for Protected Accumulation Gap

As an insurance product, a fixed index annuity offers a bedrock of protection where your principal will never decrease due to index volatility. This helps shield assets during down times and allows you to build on that protection during positive index increases.

Historical Demonstration of Preservation & Accumulation

The graph below shows the performance of the S&P 500[®] (Price Return) for the last 21 years, * along with interest crediting strategy demonstrations for a 3% Fixed rate and the **AssetShield BONUS 10** fixed index annuity with a 6% annual point to point S&P 500[®] Index cap rate and 10% premium bonus. As you can see, when the S&P 500[®] is positive, you earn indexed interest up to the cap rate which is then protected in years when the S&P 500[®] is negative.



*Assumes a hypothetical investment of \$100,000 directly in the index and uses the annual point-to-point method based on changes in the S&P 500° to calculate the indexed rate for each term. Assumes no withdrawals.

Annuity Contract and Riders issued under form series ICC22 BASE-IDX-B, ICC22 IDX-11-10, ICC20 E-PTP-C, ICC20 E-PTP-PR, ICC20 E-MPTP-C, ICC16 R-MVA, ICC20 R-EBR, ICC20 R-ERR, 21 R-ERR, ICC18 R-WSC-B, and state variations thereof. Availability may vary by state.

Past performance is not an indication of future results. Possible interest credits for money allocated to an index-linked crediting strategy are based upon performance of the specific index; however, fixed index annuities are not an investment, but an insurance product, and do not directly invest in the stock market or the index itself. Under current tax law, the Internal Revenue Code already provides tax deferral to qualified money, so there is no additional tax benefit obtained by funding a qualified contract, such as an IRA, with an annuity; consider the other benefits provided by an annuity, such as lifetime income and a Death Benefit.

Bonus credited on all first year premiums, the bonus increases the contract value by 10% of the premium paid. The bonus is added to the contract value the same date the premiums are received, and vests over a 10 year period. Starting in the second contract year, a percentage of the bonus becomes guaranteed annually. That percentage increases each year through the 10th contract year according to the bonus vesting (BV) schedule. The bonus is 100% vested in the death benefit as of the contract date. Surrender charges may be higher in contracts with a premium

bonus than contracts without a premium bonus, and may exceed the premium bonus.

For a comprehensive overview of all the relevant features and benefits of the AssetShield BONUS 10, please read the sales brochure and disclosure for complete details and limitations. This advertisement presents specific examples of how interest crediting works.

The "S&P 500°" is a product of S&P Dow Jones Indices LLC ("SPDJI"), and has been licensed for use by American Equity Investment Life Insurance Company® ("AEL"). Standard & Poor's® and S&P® are registered trademarks of Standard & Poor's Financial Services LLC ("S&P"); Dow Jones® is a registered trademark of Dow Jones Trademark Holdings LLC ("Dow Jones"). These trademarks have been licensed to SPDJI and sublicensed for certain purposes by AEL AEL's products are not sponsored, endorsed, sold or promoted by SPDJI, Dow Jones, S&P, or their respective affiliates, and such parties make no representations regarding the advisability of investing in such product(s) and have no liability for any errors, omissions, or interruptions of the S&P. "The S&P 500 Index (SPX) is a price return index and does not include dividends paid on underlying stocks. This material is for informational purposes only, and is not a recommendation to buy, sell, hold or rollover any asset. It does not take into account the specific financial circumstances, investment objectives, risk tolerance, or need of any specific person. In providing this information American Equity loves not acting as your fiduciary as defined by the Department of Labor. American Equity does not offer legal, investment or tax advice or make recommendations regarding insurance or investment products. Please consult a qualified professional.

Guarantees are based on the financial strength and claims paying ability of American Equity and are not guaranteed by any bank or insured by the FDIC.



American Equity Investment Life Insurance Company® 6000 Westown Pkwy, West Des Moines, IA 50266

www.american-equity.com • Call us at 888-647-1371 Page 2 of 2