

Asset Growth & Asset Control





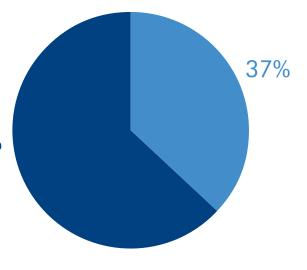
Path to retirement: the traditional has become the uncommon

For generations, most people worked lengthy tenures with a few employers and then left the workforce directly when they were ready to retire. Today, shifting career paths are much more common and transitioning directly from full-time employment to retirement is increasingly rare.



Source: National Bureau of Economic Research "Effects of Job Characteristics on Retirement." 2019 https://www.nber.org/system/files/working_papers/w26332/w26332.pdf

Path to Retirement



Gradual Direct

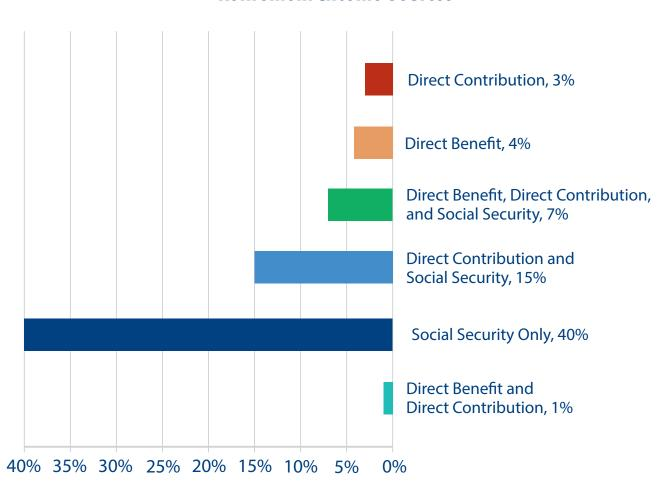


Retirement income: diversified nest egg



No matter the route to retirement, most estimates suggest you will need between 60% and 80% of your working income to maintain your lifestyle through retirement. Typically, Social Security replaces approximately 40% of pre-retirement income. A three source retirement income structure (Social Security, Defined Benefit and Defined Contribution) is widely considered ideal for retirement security, but only 7% of older Americans live this way.²

Retirement Income Sources



¹Social Security Administration. Retirement Benefits. 2021 https://www.ssa.gov/benefits/retirement/learn.html

²National Institute on Retirement Security. "Examining the Nest Egg: The Sources of Retirement Income for Older Americans" 2020 https://www.nirsonline.org/wp-content/uploads/2020/01/Examining-the-Nest-Egg-Final.pdfv

Building assets for the long-term

As the responsibility of building a nest egg has shifted to the individual, more are taking an active role in long-term planning to secure the financial stability and flexibility that multiple income sources can provide.

The closer you get to retirement, the fewer opportunities you may have to grow the assets you've earned for retirement years, hence why it's all the more important to protect your money as it grows.

A fixed index annuity is a contract that can help protect hard-earned dollars, while providing safe growth potential. It is a contract backed by the financial strength and claims paying ability of the issuing company. This guarantees contract owners a retirement vehicle designed for the types of benefits people need as they near retirement.

By establishing a plan for a portion of retirement assets with a fixed index annuity, you can provide yourself principal protection from market downturns and allow tax-deferred portfolio growth*, while having your choice of diversified accumulation strategies.

*Assumes contract is individually owned



AssetShield Fixed Index Annuity

AssetShield Fixed Index Annuity

The AssetShield fixed index annuity is designed to help you get the most work out of every dollar you place toward your future.



Asset Growth Potential

American Equity's flagship accumulation fixed index annuity offers a wide selection of crediting strategies linked to index performance, so you can choose to allocate to strategies that align with your wide variety of goals.



Asset Control

In addition, to having your choice of indices and strategies, you also have the option to purchase higher rates on select crediting strategies with a Performance Rate Rider. All the while, your money is able to grow tax-deferred for faster growth potential and increased control on the impact taxes have on your portfolio.



Asset Protection

Your principal is protected from market volatility, and you will never lose any of your initial premium due to a decrease in an underlying index. This allows you to build and shield your assets for the long-term.



Asset Access

AssetShield contract owners have multiple liquidity options to access their contract value as their annuity accumulates. This includes free withdrawals for up to 10% of the contract value annually. If withdrawals exceed the free withdrawal amount, during the surrender charge period a deduction will be taken out according to the surrender charge schedule.



American Equity utilizes indices managed by other financial institutions and industry benchmark index options like the S&P 500 to provide a wide selection of diversified exposure to multi-asset and equity classes.

Each index was selected for a unique value that can also work in tandem with the other indices. As different markets react to different factors, the option to allocate your money to multiple crediting methods can help you purse your accumulation goals, lock in potential index-linked interest and manage volatility.

Index choices

BofA Destinations Index™ (**Ticker: BOFADST5**): Developed in collaboration with Bank of America and exclusive to American Equity, the volatility-controlled index tracks domestic equities, treasuries and the Gold Index.

Credit Suisse Tech Edge Index (Ticker: CSEATEDG): The excess return index combines four U.S tech and biotech ETFs and two fixed income components. It utilizes a cutting-edge volatility control mechanism, powered by Salt Financial, to identify to changing market conditions using a combination of intraday and end-of-day data.

SG Global Sentiment Index (Ticker: SGIXSENT Index): This multi-asset class index assesses market sentiments to determine whether a market is in a growth, intermediate or shrinking phase. Each phase is associated with an allocation across a global and diverse asset base, including equities, bonds and commodities in domestic, European and Asian markets. SG Global Sentiment Index (Ticker: SGIXSENT): This multi-asset class index assesses market sentiments to determine whether a market is in a growth, intermediate or shrinking phase. Each phase is associated with an allocation across a global and diverse asset base, including equities, bonds and commodities in domestic, European and Asian markets.

S&P 500® (**Ticker: SPX**): Consists of 500 leading U.S. stocks and is a common benchmark of the U.S. stock market. The S&P® 500 Index is widely regarded as the best single gauge of large-cap U.S. equities.

S&P 500® **Dividend Aristocrats**® **Daily Risk Control 5% Excess Return Index (Ticker: SPXD5UE):** Volatility control index that consists of the S&P 500 members that have consistently increased dividends every year for at least 25-consecutive years.

The Credit Suisse Tech Edge Index is an excess return index (it reflects the return of the Index components net of the cost of funding a hypothetical investment in them) and has a 0.5% p.a. index calculation fee deducted on a daily basis.

Societe Generale is one of the largest European financial services groups. It combines financial solidity with a strategy of sustainable growth and employs 138,000 employees in 62 countries, serving more than 29 million clients globally. Societe Generale's teams offer services to individual, corporate and institutional customers in three core businesses: Retail banking in France, International retail banking and Corporate and investment banking (SG CIB).

Possible interest credits for money allocated to an index-linked crediting strategy are based upon performance of the specific index; however, fixed index annuities are not an investment, but an insurance product, and do not directly invest in the stock market or the index itself.

Asset Control Options

Performance Rate Rider

The Performance Rate Rider allows for added control on your growth strategy by purchasing an increased rate on any of the participation, cap or replacement crediting strategies. This option is available on multiple crediting strategy options. The rider fee is locked in at purchase so there are no surprises, and it can be removed upon your written request.

	Demonstrating Rider on \$100,000 initial premium						
Year	Without Performance Rate Rider 3.25% Cap		With Performance Rate Rider 6% cap with 1.5% Rider Fee				
	Interest Credit	Accumulation Value (AV)	Interest	Accumulated value (AV)	Fee		
2011	0.00%	\$100,000	0.00%	\$98,500	\$1,500		
2012	3.25%	\$103,250	6.00%	\$102,933	\$1,478		
2013	3.25%	\$106,606	6.00%	\$107,564	\$1,544		
2014	3.25%	\$110,070	6.00%	\$112,405	\$1,613		
2015	0.00%	\$110,070	0.00%	\$110,719	\$1,686		
2016	3.25%	\$113,648	6.00%	\$115,701	\$1,661		
2017	3.25%	\$117,341	6.00%	\$120,908	\$1,736		
2018	0.00%	\$117,341	0.00%	\$119,094	\$1,814		
2019	3.25%	\$121,155	6.00%	\$124,453	\$1,786		
2020	3.25%	\$125,092	6.00%	\$130,054	\$1,867		

The fixed index annuity in this hypothetical example uses the annual point to point index method based on changes in the S&P 500® index to calculate the indexed rate for each term. Indexed interest is credited only on amounts held for the entire term. This example assumes no money is withdrawn from the annuity. Early withdrawal charges will apply if money is withdrawn during the early withdrawal charge period. Rider fee deduction occurs on the last day of the term based on contract value on the first day of the term.

AssetShield Demonstration Carolyn's Retirement Strategy

Carolyn is in her mid-50s. She is married with a daughter who is leaving for college soon. As she and her husband enter this new phase of their life, they are looking for opportunities to shore up their assets as they look to adjust their financial focus, as day-to-day demands lessen and the urgency for year over year growth increases. While both Carolyn and her husband have retirement accounts, their overall long-term finances have taken backseat to other priorities. Now they are excited to start putting their money to work as they look at life after work.

They begin their retirement accumulation journey by meeting with a financial professional. Based on their accumulation goals and asset protection needs, their financial professional suggests the AssetShield fixed index annuity as an option for protected long-term growth.

To show how the AssetShield provides a variety of accumulation opportunities based on index increases, the financial professional uses historical market data to demonstrate the hypothetical performance of an annual point to point crediting strategy for each volatility-controlled index option.

Using these demonstrations, Carolyn and her husband can begin mapping out their retirement accumulation strategy utilizing the crediting strategies linked to different index options. available on the AssetShield fixed index annuity.



AssetShield Demonstration

SG Global Sentiment Index

The example below uses 10 years of historical market data to demonstrate how \$100,000 would have grown in an AssetShield fixed index annuity with an annual point to point crediting strategy and 85% participation rate in the SG Global Sentiment Index. For additional growth potential in exchange for annual 1.5% fee, the graph also shows how a Performance Rate Rider can help capitalize on index increases.

Scenario A - 85.00% Par Rate					
Ye	ar	SG Global Sentiment Return	85.00% Par Rate Return	AV \$100,000	
2011	1	11.49%	9.77%	\$109,770	
2012	2	9.71%	8.25%	\$118,826	
2013	3	1.07%	0.91%	\$119,907	
2014	4	12.46%	10.59%	\$132,606	
2015	5	1.45%	1.23%	\$134,237	
2016	6	5.35%	4.55%	\$140,344	
2017	7	9.26%	7.87%	\$151,389	
2018	8	0.20%	0.17%	\$151,647	
2019	9	10.07%	8.56%	\$164,628	
2020	10	10.60%	9.01%	\$179,461	

Scenario B - 150.00% Par Rate					
Year		SG Global Sentiment Return	150.00% Par Rate Return	AV \$100,000	
2011	1	11.49%	17.24%	\$115,740	
2012	2	9.71%	14.57%	\$130,867	
2013	3	1.07%	1.61%	\$131,011	
2014	4	12.46%	18.69%	\$153,532	
2015	5	1.45%	2.18%	\$154,576	
2016	6	5.35%	8.03%	\$164,670	
2017	7	9.26%	13.89%	\$185,072	
2018	8	0.20%	0.30%	\$182,852	
2019	9	10.07%	15.11%	\$207,738	
2020	10	10.60%	15.90%	\$237,652	

AssetShield Demonstration cont. Carolyn's Retirement Strategy

CS Tech Edge Index

The example below uses 10 years of historical market data to demonstrate how \$100,000 would have grown in an AssetShield fixed index annuity with an annual point to point crediting strategy and 85% participation rate in the CS Tech Edge Index. For added growth potential in exchange for annual 1.5% fee, the graph also shows how a Performance Rate Rider can help capitalize on index increases with a 150% participation rate.

Scenario A - 85.00% Par Rate					
Year		CS Tech Edge	85.00% Par Rate Return	AV \$100,000	
2011	1	7.88%	6.70%	\$106,700	
2012	2	6.74%	5.73%	\$112,814	
2013	3	7.20%	6.12%	\$119,718	
2014	4	9.41%	8.00%	\$129,296	
2015	5	3.10%	2.64%	\$132,709	
2016	6	1.33%	1.13%	\$134,209	
2017	7	11.26%	9.57%	\$147,052	
2018	8	1.62%	1.38%	\$149,082	
2019	9	11.00%	9.35%	\$163,021	
2020	10	10.58%	8.99%	\$177,676	

Scenario B - 150.00% Par Rate					
Year		CS Tech Edge	150.00% Par Rate Return	AV \$100,000	
2011	1	7.88%	11.82%	\$110,320	
2012	2	6.74%	10.11%	\$119,819	
2013	3	7.20%	10.80%	\$130,962	
2014	4	9.41%	14.12%	\$147,489	
2015	5	3.10%	4.65%	\$152,135	
2016	6	1.33%	2.00%	\$152,896	
2017	7	11.26%	16.89%	\$176,426	
2018	8	1.62%	2.43%	\$178,067	
2019	9	11.00%	16.50%	\$204,777	
2020	10	10.58%	15.87%	\$234,204	

AssetShield Demonstration

BofA Destinations Index™

The example below uses 10 years of historical market data to demonstrate how \$100,000 would have grown in an AssetShield fixed index annuity with an annual point to point crediting strategy and 80% participation rate in the BofA Destinations Index[™]. For added growth potential in exchange for an annual 1.5% fee, the graph also shows how a Performance Rate Rider can help capitalize on index increases with a 145% participation rate.

Scenario A - 80.00% Par Rate					
Year		BofA Destinations Index	80.00% Par Rate Return	AV \$100,000	
2011	1	9.99%	7.99%	\$107,990	
2012	2	5.59%	4.47%	\$112,817	
2013	3	7.96%	6.37%	\$120,004	
2014	4	9.40%	7.52 %	\$129,028	
2015	5	-0.18%	0.00%	\$129,028	
2016	6	1.78%	1.42%	\$130,860	
2017	7	9.94%	7.95%	\$141,263	
2018	8	-0.47%	0.00%	\$141,263	
2019	9	10.91%	8.73%	\$153,596	
2020	10	1.84%	1.47%	\$155,854	

Scenario B - 145.00% Par Rate					
Ye	ar	BofA Destinations Index	145.00% Par Rate Return	AV \$100,000	
2011	1	9.99%	14.49%	\$112,990	
2012	2	5.59%	8.11%	\$120,459	
2013	3	7.96%	11.54%	\$132,553	
2014	4	9.40%	13.63%	\$148,631	
2015	5	-0.18%	0.00%	\$146,402	
2016	6	1.78%	2.58%	\$147,983	
2017	7	9.94%	14.41%	\$167,088	
2018	8	-0.47%	0.00%	\$164,581	
2019	9	10.91%	15.82%	\$188,149	
2020	10	1.84%	2.67%	\$190,351	

AssetShield Demonstration cont. Carolyn's Retirement Strategy

S&P 500® Dividend Aristocrats Daily Risk Control 5% Excess Return Index

The example below uses 10 years of historical market data to demonstrate how \$100,000 would have grown in an AssetShield fixed index annuity with an annual point to point crediting strategy and 70% participation rate in the S&P 500® Dividend Aristocrats Daily Risk Control 5% Excess Return Index. For added growth potential in exchange for an annual 1.5% fee, the graph also shows how a Performance Rate Rider can help capitalize on index increases with a 125% participation rate.

Scenario A - 70.00% Par Rate					
Year		Dividend Aristocrats	70.00% Par Rate Return	AV \$100,000	
2011	1	0.39%	0.27%	\$100,270	
2012	2	5.00%	3.50%	\$103,779	
2013	3	12.67%	8.87%	\$112,985	
2014	4	4.81%	3.37%	\$116,792	
2015	5	-1.50%	0.00%	\$116,792	
2016	6	2.31%	1.62%	\$118,684	
2017	7	13.44%	9.41%	\$129,852	
2018	8	-2.18%	0.00%	\$129,852	
2019	9	6.93%	4.85%	\$136,150	
2020	10	-1.71%	0.00%	\$136,150	

Scenario B - 125.00% Par Rate					
Year		Dividend Aristocrats	125.00% Par Rate Return	AV \$100,000	
2011	1	0.39%	0.49%	\$98,990	
2012	2	5.00%	6.25%	\$103,692	
2013	3	12.67%	15.84%	\$118,561	
2014	4	4.81%	6.01%	\$123,909	
2015	5	-1.50%	0.00%	\$122,050	
2016	6	2.31%	2.89%	\$123,746	
2017	7	13.44%	16.80%	\$142,680	
2018	8	-2.18%	0.00%	\$140,539	
2019	9	6.93%	8.66%	\$150,602	
2020	10	-1.71%	0.00%	\$148,343	

Intentionally Left Blank

AssetShield

Annuity contract and Riders issued under form series ICC17 BASE-IDX, ICC17 IDX-10-10, ICC17 IDX-10-5, ICC20 E-PTP-C, ICC20 E-MPTP-C, ICC20 E-PTP-PR, ICC18 E-MPTP-A (patent pending), ICC20 R-EBR, ICC20 ICC R-ERR, 21 R-ERR, ICC1 6 R-MVA, ICC18 R-WSC and state variations thereof. Availability may vary by state.

Guarantees are based on the financial strength and claims paying ability of American Equity and are not guaranteed by any bank or insured by the FDIC. American Equity Investment Life Insurance Company® does not offer legal, investment, or tax advice. Please consult a qualified professional.

The BofA Destinations Index™ (the "Index") has been created and is owned by BofA Securities, Inc. and its Affiliates (collectively, "BofAS"); the Index has been licensed to American Equity Investment Life Insurance Company ("American Equity"). Neither American Equity nor any fixed index annuity (the "Product") is sponsored, operated, endorsed, sold or promoted by BofAS. BofAS has not passed on the legality or suitability or appropriateness of, or the accuracy or adequacy of descriptions and disclosures relating to, the Product, nor makes any representation or warranty, express or implied, to the owners of the Product or any member of the public regarding the Product or the advisability of purchasing the Product, particularly the ability of the Index to track performance of any market or strategy. It is the recommendation of BofAS that individuals consult with a financial professional prior to taking an exposure to the Product and/or the Index. BofAS' only relationship to American Equity is the licensing of certain trademarks and trade names and the Index or components thereof.

The Index has been designed, determined, composed, calculated, maintained and sponsoroed by BofAS without regard to the Licensee or the Product or its holders. BofAS has no obligation to take the needs of the Licensee or the holders of the Product into consideration in designing determining composition and provideration in designing determining composition to take the needs of the Licensee or the Product or its holders.

of the Product into consideration in designing, determining, composing, calculating, maintaining or sponsoring the Index or any decision to cease doing so.

BofAS is not responsible for and has not participated in the determination of the timing of, prices of, or quantities of the Product to be issued or in the determination or calculation of the equation by which the Product is to be priced, sold, purchased, or redeemed. BofAS has no obligation or liability in connection with the administration, marketing, or trading of the Product. Obligations to make payments under any Product are solely the obligation of American Equity pursuant to the terms of the contract between American Equity and a purchaser and are not the responsibility of BofAS. The selection of a BofAS index as a crediting option under the Product does not obligate American Equity

Equity pursuant to the terms of the contract between American Equity and a purchaser and are not the responsibility of Botas. The selection of a Botas index as a creating option under the froduct uses not obligate an interpretation of Botas index as a creating option under the froduct of Botas in other products linked to the Index.

BOFAS DOES NOT GUARANTEE THE ACCURACY AND/OR THE COMPLETENESS OF THE INDEX OR ANY DATA INCLUDED THEREIN AND BOFAS SHALL HAVE NO LIABILITY FOR ANY ERRORS, OMISSIONS, UNAVAILABILITY, OR INTERRUPTIONS THEREIN. BOFAS MAKES NO WARRANTY, EXPRESS OR IMPLIED, AS TO RESULTS TO BE OBTAINED BY LICENSEE, HOLDERS OF THE PRODUCT OR ANY OTHER PERSON OR ENTITY FROM THE USE OF THE INDEX OR ANY DATA INCLUDED THEREIN. BOFAS MAKES NO EXPRESS OR IMPLIED WARRANTIES, AND EXPRESSLY DISCLAIMS ALL WARRANTIES OF MERCHANTABILITY OR FITNESS FOR A PARTICULAR PURPOSE OR USE, WITH RESPECT TO THE INDEX OR ANY DATA INCLUDED THEREIN. WITHOUT LIMITING ANY OF THE FOREGOING, IN NO EVENT SHALL BOFAS HAVE ANY LIABILITY FOR ANY SPECIAL, PUNITIVE, INCIDENTAL, CONSEQUENTIAL DAWAGES, OR LOST PROFITS, EVEN IF NOTIFIED OF THE POSSIBILITY OF SUCH DAMAGES.

"BofAS", "BofA" and the "BofA Destinations Index" are trademarks of BofA Securities. Inc. or its Affiliates and have been licensed for use by American Equity.

Attributions and Disclaimers with Respect to Credit Suisse

The CS Tech Edge Index ("the Index") and "Credit Suisse" are service marks of Credit Suisse Group AG, Credit Suisse International, or one of their affiliates (collectively, "Credit Suisse"). Credit Suisse has no relationship to American Equity Investment Life Insurance Company ("American Equity"), other than the licensing of the Index and its service marks for use in connection with a fixed indexed annuity offered by American Equity"), other than the licensing of the Index and its service marks for use in connection with a fixed indexed annuity offered by American Equity"), other than the licensing of the Index and its service marks for use in connection with a fixed indexed annuity offered by American Equity"), other than the licensing of the Index and its service marks for use in connection with a fixed indexed annuity offered by American Equity"), other than the licensing of the Index and its service marks for use in connection with a fixed indexed annuity offered by American Equity ("the Product") and is not a licensing of the Index and its service marks for use in connection with a fixed indexed annuity offered by American Equity"). party to any transaction contemplated hereby.

The rules of the Index may be amended by Credit Suisse International (the "Index Creator"). An amendment to the rules may result from, without limitation, a change to the construction or calculation rules for the Index or from the Index Creator determining that a change to the rules is required or desirable in order to update them or to address an error, omission or ambiauity. No assurance can be given that any such amendment would not affect parties to

The end-of-day value of the Index is published subject to the provisions in the rules of the Index. Neither the Index Creator nor any of its affiliates is obliged to publish any information regarding the index other than as stipulated in the rules of these indices.

While volatility controls may result in less fluctuation in rates of return as compared to indices without volatility controls, they may also reduce the overall rate of return as compared to products not subject to volatility controls.

The Product is not in any way sponsored, endorsed, sold or promoted by Credit Suisse and Credit Suisse does not make any warranty or representation whatsoever, expressly or impliedly, either as to the results to be obtained from the use of the Index, the figure at which the said Index stands at any particular time on any particular day or otherwise, or the advisability of or results to be obtained by using, investing in, or trading the Product. Credit Suisse shall not be liable for the results obtained by using, investing in, or trading the Product. The Index is compiled, maintained and calculated by Credit Suisse. However, Credit Suisse shall not be liable (whether in negligence or otherwise) to any person for any error in the Index and Credit Suisse shall not be under any obligation to advise any person of any error therein.

Credit Suisse has not published or approved this document and accepts no responsibility for its contents or use.

The Index is the exclusive property of and currently sponsored by the Index Creator. The Product is not in any way sponsored, endorsed or promoted by Credit Suisse. Credit Suisse has no obligation to take the needs of any person into rine index is the excusive properly of that correlinly sponsored by the index clearor. The Product is not in any person time consideration in composing, determining or calculating the Index (or causing the Index to be calculated). In addition, Gredit Suisse makes no warranty or representation whatsoever, express or implied, as to the results to be obtained from the use of the Index and/or the level at which the Index stands at any particular time on any particular day or otherwise, and Credit Suisse shall not be liable, whether in negligence or otherwise, to any person for any errors or omissions in the Index or in the calculation of the Index or under any obligation to advise any person of any errors or omissions therein. Credit Suisse shall not be liable for the results obtained by using, investing in, or trading the Product. Tax Disclaimer: Credit Suisse does not provide any tax advice. Any tax statement herein regarding any US federal tax is not intended or written to be used, and cannot be used, by any taxpayer for the purpose of avoiding any penalties. Any such statement herein was written to support the marketing or promotion of the transaction(s) or matter(s) to which the statement relates. Each taxpayer should seek advice based on the taxpayer's particular circumstances from an independent tax advisor. Notwithstanding anything to the contrary herein, each party (and each of their employees, representatives, or other agents) may disclose to any and all persons, without limitation of any kind, the U.S. tax transment and U.S. tax t treatment and U.S. tax structure of any transaction that may described or included within the information contained herein relating to such U.S. tax structure. For this purpose, the tax treatment of a transaction is the purported or claimed U.S. federal income tax treatment of the transaction, and the tax structure of a transaction is any fact that may be relevant to understanding the purported or claimed U.S. federal income tax treatment of any transaction.

ERÍSA: You understand that (i) neither Credit Suisse nor any of its affiliates has or exercises investment discretion with respect to any assets on behalf of any employee benefit plans or individual retirement accounts (collectively, "Plans") that may be involved with the purchase, holding, or redemption of a security, (ii) Credit Suisse is not undertaking to provide impartial investment advice or give advice in a fluciary capacity on behalf of such Plans within the meaning of the U.S. Department of Labor's final regulation defining "investment advice" for purposes of the Employee Retirement Income Security Act of 1974, as amended and Section 4975 of the Internal Revenue Code of 1986, as amended, and (iii) the information or communication provided herein or otherwise to the Plans or a fiduciary on behalf of any of the Plans is intended to be, and should be construed as, general information, and it does not and will not take into account your legal, regulatory, tax, business, investment, financial, accounting or other needs or priorities with respect to any Plans.

The SG Global Sentiment Index ('the "Index") is the exclusive property of SG Americas Securities, LLC (SG Americas Securities, LLC, together with its affiliates, "Société Générale"). Société Générale has contracted with S&P Opco, LLC (a subsidiary of S&P Dow Jones Indices LLC ("S&P") to maintain and calculate the Index "SG Americas Securities, LLC", "SGAS", "Société Générale Indices", "SGI", and "SG Global Sentiment Index" (collectively, the "Société Générale Marks") age trademarks or service marks of Société Générale. Société Générale has licensed use of the Société Générale Marks to American Equity Investment Life Insurance Company ("American Index") age trademarks or service marks of Société Générale Narks to American Equity Investment Life Insurance Company ("American Index") age trademarks or service marks of Société Générale Narks to American Equity Investment Life Insurance Company ("American Index") age trademarks or service marks of Société Générale Narks to American Equity Investment Life Insurance Company ("American Index") age trademarks or service marks of Société Générale Narks to American Equity Investment Life Insurance Company ("American Index") age trademarks or service marks of Société Générale Narks to American Equity Investment Life Insurance Company ("American Index") age trademarks or service marks of Société Générale Narks to American Equity Investment Life Insurance Company ("American Index") age trademarks or service marks or service marks of Société Générale Narks ("Société Générale Narks") age trademarks or service marks or service m Equity') for use in a fixed indexed annuity offered by American Equity (the "Fixed Indexed Annuity"). Société Générale's sole contractual relationship with American Equity is to license the Index and the Société Générale Marks to American Equity. None of Société Générale, S&P, or other third party licensor (collectively, the "Index Parties") to Société Générale is acting, or has been authorized to act, as an agent of American Equity or has in any way sponsored, promoted, solicited, negotiated, endorsed, offered, sold, issued, supported, structured or priced any Fixed Indexed Annuity or provided investment advice to American Equity.

No Index Party has passed on the legality or suitability of, or the accuracy or adequacy of the descriptions and disdosures relating to, the Fixed Indexed Annuity, including those disdosures with respect to the Index. The Index Parties

make no representation whatsoever, whether express or implied, as to the advisability of purchasing, selling or holding any product linked to the Index, including the Fixed Indexed Annuity, or the ability of the Index to meet its stated objectives, including meeting its target volatility. The Index Parties have no obligation to, and will not, take the needs of American Equity or any annuitant into consideration in determining, composing or calculating the Index. The

AssetShield

selection of the Index as a crediting option under a Fixed Indexed Annuity does not obligate American Equity or Société Générale to invest annuity payments in the components of the Index.

THE INDEX PARTIES MAKE NO REPRESENTATION OR WARRANTY WHATSOEVER, WHETHER EXPRESS OR IMPLIED, AND HEREBY EXPRESSLY DISCLAIM ALL WARRANTIES (INCLUDING, WITHOUT LIMITATION, THOSE OF MERCHANT-ABILITY OR FITNESS FOR A PARTICULAR PURPOSE OR USE), WITH RESPECT TO THE INDEX OR ANY DATA INCLUDED THEREIN OR RELATING THERETO, AND IN PARTICULAR DISCLAIM ANY GUARANTEE OR WARRANTY EITHER AS TO THE QUALITY, ACCURACY, TIMELINESS AND/OR COMPLETENESS OF THE INDEX OR ANY DATA INCLUDED THEREIN, THE RESULTS OBTAINED FROM THE USE OF THE INDEX AND/OR THE CALCULATION OR COMPOSITION OF THE INDEX, OR CALCULATIONS MADE WITH RESPECT TO ANY FIXED INDEXED ANNUITY AT ANY PARTICULAR TIME ON ANY PARTICULAR DATE OR OTHERWISE. THE INDEX PARTIES SHALL NOT BE LIABLE (WHETHER IN NEGLIGENCE OR OTHERWISE) TO ANY PERSON FOR ANY ERROR OR OMISSION IN THE INDEX OR IN THE CALCULATION OF THE INDEX, AND THE INDEX PARTIES ARE UNDER NO OBLIGATION TO ADVISE ANY PERSON OF ANY ERROR THEREIN, OR FOR ANY INTERRUPTION IN THE CALCULATION OF THE INDEX. NO INDEX PARTY SHALL HAVE ANY LIABILITY TO ANY PARTY FOR ANY ACT OR FAILURE TO ACT BY THE INDEX PARTIES IN CONNECTION WITH THE DETERMINATION, ADJUSTMENT OR MAINTENANCE OF THE INDEX. WITHOUT LIMITING THE FOREGOING, IN NO EVENT SHALL AN INDEX PARTY HAVE ANY LIABILITY FOR ANY DIRECT DAMAGES, LOST PROFITS OR SPECIAL, INCIDENTAL, PUNITIVE, INDIRECT OR CONSEQUENTIAL DAMAGES, EVEN IF NOTIFIED OF THE POSSIBILITY OF SUCH DAMAGES.

No Index Party is a fiduciary or agent of any purchaser, seller or holder of a Fixed Indexed Annuity. None of Société Générale, S&P, or any third party licensor shall have any liability with respect to the Fixed Indexed Annuity in which an interest crediting option is based is on the Index, nor for any loss relating to the Fixed Indexed Annuity, whether arising directly or indirectly from the use of the Index, its methodology, any Société Générale Mark or otherwise. Obligations to make payments under the Fixed Indexed Annuities are solely the obligation of American Equity.

In calculating the performance of the Index, Société Générale deducts a maintenance fee of 0.50% per annum on the level of the Index, and fixed transaction and replication costs, each calculated and deducted on a daily basis. The transaction and replication costs cover, among other things, rebalancing and replication costs. The total amount of transaction and replication costs is not predictable and will depend on a number of factors, including the leverage of the Index, which may be as high as 200%, the performance of the indexes underlying the Index, market conditions and the changes in the market states, among other factors. The transaction and replication costs, which are increased by the Index seleverage, and the maintenance fee will reduce the potential positive change in the Index and increase the potential negative change in the Index. While the volatility control applied by the Index may result in less fluctuation in rates of return as compared to indices without volatility controls, it may also reduce the overall rate of return as compared to products not subject to volatility controls.

The "S&P 500®" is a product of S&P Dow Jones Indices LLC ("SPDJI"), and has been licensed for use by American Equity Investment Life Insurance Company ("AEL"). Standard & Poor's® and S&P® are registered trademarks of Standard & Poor's Financial Services LLC ("S&P"); Dow Jones® is a registered trademark of Dow Jones Trademark Holdings LLC ("Dow Jones"). These trademarks have been licensed to SPDJI and sublicensed for certain purposes by AEL AEL's products are not sponsored, endorsed, sold or promoted by SPDJI, Dow Jones, S&P, or their respective affiliates, and such parties make no representations regarding the advisability of investing in such product(s) and have no liability for any errors, omissions, or interruptions of the S&P. The S&P 500® Index (SPX) is a price return index and does not include dividends paid on underlying stocks. Dividends paid on the stocks that comprise the excess return index are not credited directly to contract values.

The Credit Suisse Tech Edge Index ("the Index") and "Credit Suisse" are service marks of Credit Suisse Group AG, Credit Suisse International, or one of their affiliates (collectively, "Credit Suisse"). Credit Suisse has no relationship to American Equity Investment Life Insurance Company ("American Equity"), other than certain hedging arrangements and the licensing of the Index and its service marks for use in connection with a fixed indexed annuity offered by American Equity ("the Product") and is not a party to any transaction contemplated hereby.

The rules of the Index may be amended by Credit Suisse International (the "Index Creator"). An amendment to the rules may result from, without limitation, a change to the construction or calculation rules for the Index or from the

Index Creator determining that a change to the rules is required or desirable in order to update them or to address an error, omission or ambiguity. No assurance can be given that any such amendment would not affect parties to this

The end-of-day value of the Index is published subject to the provisions in the rules of the Index. Neither the Index Creator nor any of its affiliates is obliged to publish any information regarding the index other than as stipulated in the rules of these indices.

While volatility controls may result in less fluctuation in rates of return as compared to indices without volatility controls, they may also reduce the overall rate of return as compared to products not subject to volatility controls.

The Product is not in any way sponsored, endorsed, sold or promoted by Credit Suisse and Credit Suisse does not make any warranty or representation whatsoever, expressly or impliedly, either as to the results to be obtained from the use of the Index, the figure at which the said Index stands at any particular time on any particular day or otherwise, or the advisability of or results to be obtained by using, investing in, or trading the Product. Credit Suisse shall not be liable for the results obtained by using, investing in, or trading the Product. The Index is compiled, maintained and calculated by Credit Suisse. However, Credit Suisse shall not be liable (whether in negligence or otherwise) to any

be liable for the results obtained by using, investing in, or trading the Product. The Index is compiled, maintained and calculated by Credit Suisse. However, Credit Suisse shall not be liable (whether in negligence or otherwise) to any person for any error in the Index and Credit Suisse shall not be under any obligation to advise any person of any error therein.

Credit Suisse has not published or approved this document and accepts no responsibility for its contents or use.

The Index is the exclusive property of and currently sponsored by the Index Creator. The Product is not in any way sponsored, endorsed or promoted by Credit Suisse. Credit Suisse has no obligation to take the needs of any person into consideration in composing, determining or calculating the Index (or causing the Index to be calculated). In addition, Credit Suisse makes no warranty or representation whatsoever, express or implied, as to the results to be obtained from the use of the Index and/or the level at which the Index stands at any particular time on any particular day or otherwise, and Credit Suisse shall not be liable, whether in negligence or otherwise, to any person for any errors or omissions in the Index or in the calculation of the Index or under any obligation to advise any person of any errors or omissions therein. Credit Suisse shall not be liable, whether in negligence or otherwise, to any person for any errors or omissions in the Index or in the calculation of the Index or under any obligation to advise any person of any errors or omissions therein. Credit Suisse shall not be liable, whether in negligence or otherwise, to any person for any errors or omissions in the Index or in the calculation of the Index or under any obligation to advise any person for any errors or omissions therein. Credit Suisse shall not be liable, whether in negligence or otherwise, to any person for any errors or omissions therein. Credit Suisse shall not be liable, whether in negligence or otherwise, to any person for any errors or omissions the any transaction

ERISA: You understand that (i) neither CS nor any of its affiliates has or exercises investment discretion with respect to any assets on behalf of any employee benefit plans or individual retirement accounts (collectively, "Plans") that

ERISA: You understand that (i) neither CS nor any of its affiliates has or exercises investment discretion with respect to any assets on behalf of any employee benefit plans or individual retirement accounts (collectively, "Plans") that may be involved with the purchase, holding, or redemption of a security, (ii) CS is not undertaking to provide impartial investment advice or give advice in a fiduciary capacity on behalf of such Plans within the meaning of the U.S. Department of Labor's final regulation defining "investment advice" for purposes of the Employee Retirement Income Security Act of 1974, as amended and Section 4975 of the Internal Revenue Code of 1986, as amended, and (iii) the information or communication provided herein or otherwise to the Plans or a fiduciary on behalf of any of the Plans is intended to be, and should be construed as, general information, and it does not and will not take into account your legal, regulatory, tax, business, investment, financial, accounting or other needs or priorities with respect to any Plans.

This Product is not sponsored, endorsed, sold or promoted by Salt Financial Indices, LLC ("SFI") or any affiliate of SFI. Neither SFI nor any other party makes any representation or warranty, express or implied, to the owners of this Product or any member of the public regarding the advisability of investing in funds generally or in this Product particularly or the ability of the ladex to track general stock market performance. SFI is the licensor of certain trademarks, service marks and trade names of SFI and of the Index which is determined, composed and calculated by SFI without regard to the issuer of this Product or this Product. SFI has no obligation to take the needs of this Product or the owners of this Product or in the determination or calculation of the equation by which this Product is redeemable for cash. Neither SFI nor any other party has any obligation or liability to owners of this Product in connection with the administration, marketing or trading of thi

ISSUED OF IN THE CORPETTION OF CHARLAGE FROM SOURCES WHICH SFI CONSIDERS RELIABLE, NEITHER SFI NOR ANY OTHER PARTY GUARANTEES THE ACCURACY AND/OR THE COMPLETENESS OF THE INDEXES OR ANY DATA INCLUDED THEREIN. NEITHER SFI NOR ANY OTHER PARTY MAKES ANY WARRANTY, EXPRESS OR IMPLIED, AS TO RESULTS TO BE OBTAINED BY LICENSEE, LICENSEE'S CUSTOMERS AND COUNTERPARTIES, OWNERS OF THE FUNDS, OR ANY OTHER PERSON OR ENTITY FROM THE USE OF THE INDEXES OR ANY DATA INCLUDED THEREIN IN CONNECTION WITH THE RIGHTS LICENSED HEREUNDER OR FOR ANY OTHER USE. NEITHER SFI NOR ANY OTHER PERSON OR ENTITY FROM THE USE OF THE INDEXES OR ANY DATA INCLUDED THEREIN IN CONNECTION WITH THE RIGHTS LICENSED HEREUNDER OR FOR ANY OTHER USE. NEITHER SFI NOR ANY OTHER PARTY MAKES ANY EXPRESS OR IMPLIED WARRANTIES. AND SFI HEREBY EXPRESSLY DISCLAIMS ALL WARRANTIES OF MERCHANTABILITY OR FITNESS FOR ANY DISCLAIMS ALL WARRANTIES OF MERCHANTABILITY OR FITNESS FOR ANY DISCLAIMS ALL WARRANTIES OF MERCHANTABILITY OR FITNESS FOR ANY DISCLAIMS ALL WARRANTIES OF MERCHANTABILITY FOR ANY DIRECT. A PARTICULAR PURPOSE WITH RESPECT TO THE INDEXES OR ANY DATA INCLUDED THEREIN. WITHOUT LIMITING ANY OF THE FOREGOING, IN NO EVENT SHALL SFI OR ANY OTHER PARTY HAVE ANY LIABILITY FOR ANY DIRECT, INDIRECT, SPECIAL, PUNITIVE, CONSEQUENTIAL OR ANY OTHER DAMAGES (INCLUDING LOST PROFITS) EVEN IF NOTIFIED OF THE POSSIBILITY OF SUCH DAMAGES.

American Equity

Commitment to Values

Service

Our contract owners are why we are here, and we do our best to provide service, second to none, every day.

Integrity

Our values of honesty, fairness and truthfulness have been central to our past success and will continue to be for generations to come.

Excellence

Our dedication to going above and beyond in every facet of our business has established us as a top-tier fixed index annuity provider.

Safety

Our products provide Sleep Insurance® for contract owners so that they can trust their principal is protected and their income is guaranteed for life.

For additional resources and blogs, visit www.american-equity.com



American Equity Investment Life Insurance Company®

6000 Westown Pkwy, West Des Moines, IA 50266 www.american-equity.com • 888-221-1234